Arenac County



APPORTIONMENT REPORT 2021



ARENAC COUNTY EQUALIZATION DEPARTMENT P O Box 754 Standish Michigan 48658 Phone (989) 846-6246

To: Arenac County Board of Commissioners From: Anthony Meyaard Equalization Director Date: 10/18/2021 RE: 2020 Apportionment Report

REQUEST:

The request is for the Board to approve by resolution the Apportionment Report at the October 26, 2021 Regular Board Meeting.

BACKGROUND:

The Report displays the millage rates and Tax Levies for all governmental units in Arenac County. The aforementioned amounts will be collected from July and December 2021 tax bills.

Why do we have an apportionment report? The County Equalization Department is responsible to see that millage rates are rolled back based upon Headlee Amendment and Truth and Taxation regulations. After the Office has reviewed and confirmed the millage rates, a report is assembled which tabulates the results for each taxing jurisdiction. The amounts in this report reflect collection of dollars based on the 2021 Equalization Report which was passed in April by the County Board. The adjustments by the July and December Board of Reviews are not included in this report.

The report conveys the following information:

- Breakdown of the millage rates and tax levies by County, Township, Cities, Village, School Districts, Colleges, Library and Renaissance Zones.
- 2. It will also display the estimated amount to be collected in dollars.

Without passage of the Apportionment Report, governmental agencies in Arenac County will not be able to levy property taxes. The aforementioned report must be approved in October.

Respectfully submitted,

1.

in E h

Anthony E. Meyaard M.M.A.O. Arenac County Equalization Director

Arenac County 2020 Apportionment Report

Table of Contents

Mills Apportioned by the County Board of Commissioners	Page 1
Statement of Taxable Values for Various taxing authorities	Page 5
Comparison Charts	Page 7
Ad valorem taxes levied within each government unit	
Adams Township	Page 8

Adams Township	Page o
Arenac Township	Page 9
Au Gres Township	Page 10
Clayton Township	Page 12
Deep River Township	Page 14
Lincoln Township	Page 15
Mason Township	Page 16
Moffatt Township	Page 18
Sims Township	Page 19
Standish Township	Page 20
Turner Township	Page 21
Whitney Township	Page 23
Au Gres City	Page 25
Omer City	Page 26
Standish City	Page 27
Compilation of Overall Estimated Tax Revenue	Page 28

Government Unit School District & Taxable Status	Total Gov't Unit	Total Village	Total Library	Authority Name	Total Authority	Total County	Total School	I.S.D. Name	Total I.S.D.	SET	Total Annual Levy	Total Summer Levy	Total Winter Levy
Adams Township Standish-Sterling School District [Non-PRE] Standish-Sterling School District [PRE] Standish-Sterling School District [Com. Personal] Standish-Sterling School District [Ind. Personal]	1.0000 1.0000 1.0000 1.0000		0.4912 0.4912 0.4912 0.4912			10.9000 10.9000 10.9000 10.9000	21.0000 3.0000 9.0000 3.0000	Bay Arenac ISD	4.9153 4.9153 4.9153 4.9153	6.0000 6.0000 6.0000 0.0000	44.3065 26.3065 32.3065 20.3065	5.2000 5.2000 5.2000 5.2000	39.1065 21.1065 27.1065 15.1065
Arenac Township Au Gres-Sims School District [Non-PRE] Au Gres-Sims School District [PRE] Au Gres-Sims School District [Com. Personal] Au Gres-Sims School District [Ind. Personal]	2.9991 2.9991 2.9991 2.9991 2.9991		0.4912 0.4912 0.4912 0.4912 0.4912			10.9000 10.9000 10.9000 10.9000	20.0000 2.0000 8.0000 2.0000	Bay Arenac ISD	4.9153 4.9153 4.9153 4.9153	6.0000 6.0000 6.0000 0.0000	45.3056 27.3056 33.3056 21.3056	25.2000 7.2000 13.2000 7.2000	20.1056 20.1056 20.1056 14.1056
Standish-Sterling School District [Non-PRE] Standish-Sterling School District [PRE] Standish-Sterling School District [Com. Personal] Standish-Sterling School District [Ind. Personal]	2.9991 2.9991 2.9991 2.9991 2.9991		0.4912 0.4912 0.4912 0.4912 0.4912			10.9000 10.9000 10.9000 10.9000	21.0000 3.0000 9.0000 3.0000	Bay Arenac ISD	4.9153 4.9153 4.9153 4.9153 4.9153	6.0000 6.0000 6.0000 0.0000	46.3056 28.3056 34.3056 22.3056	5.2000 5.2000 5.2000 5.2000	41.1056 23.1056 29.1056 17.1056
Au Gres Township Au Gres-Sims School District [Non-PRE] Au Gres-Sims School District [PRE] Au Gres-Sims School District [Com. Personal] Au Gres-Sims School District [Ind. Personal]	5.3522 5.3522 5.3522 5.3522 5.3522		0.4912 0.4912 0.4912 0.4912 0.4912	losco- Arenac Library	0.9908 0.9908 0.9908 0.9908 0.9908	10.9000 10.9000 10.9000 10.9000	20.0000 2.0000 8.0000 2.0000	Bay Arenac ISD	4.9153 4.9153 4.9153 4.9153	6.0000 6.0000 6.0000 0.0000	47.6587 29.6587 35.6587 23.6587	25.2000 7.2000 13.2000 7.2000	22.4587 22.4587 22.4587 16.4587
Clayton Township Standish-Sterling School District [Non-PRE] Standish-Sterling School District [PRE] Standish-Sterling School District [Com. Personal] Standish-Sterling School District [Ind. Personal]	1.9855 1.9855 1.9855 1.9855		0.4912 0.4912 0.4912 0.4912			10.9000 10.9000 10.9000 10.9000	21.0000 3.0000 9.0000 3.0000	Bay Arenac ISD	4.9153 4.9153 4.9153 4.9153	6.0000 6.0000 6.0000 0.0000	45.2920 27.2920 33.2920 21.2920	5.2000 5.2000 5.2000 5.2000	40.0920 22.0920 28.0920 16.0920
Whittemore-Prescot School District [Non-PRE] Whittemore-Prescot School District [PRE] Whittemore-Prescot School District [Com. Personal] Whittemore-Prescot School District [Ind. Personal]	1.9855 1.9855 1.9855 1.9855 1.9855		0.4912 0.4912 0.4912 0.4912 0.4912			10.9000 10.9000 10.9000 10.9000	21.2500 3.2500 9.2500 3.2500	losco ISD	1.6488 1.6488 1.6488 1.6488 1.6488	6.0000 6.0000 6.0000 0.0000	42.2755 24.2755 30.2755 18.2755	5.2000 5.2000 5.2000 5.2000 5.2000	37.0755 19.0755 25.0755 13.0755

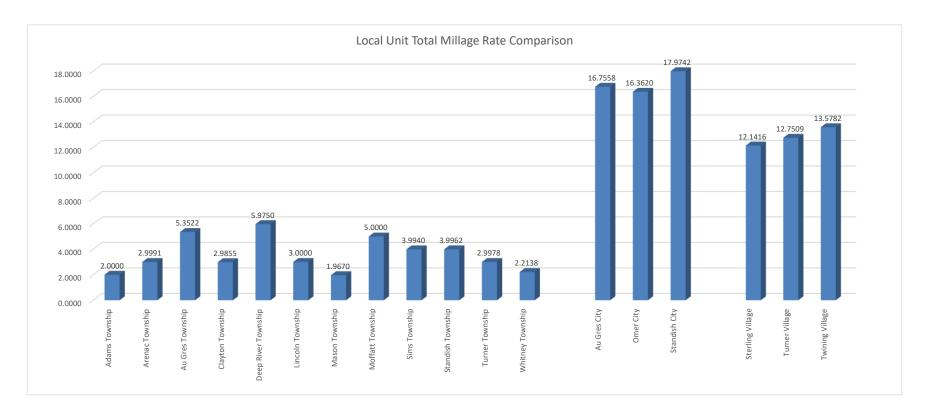
Government Unit	Total	Total	Total	Authority	Total	Total	Total	I.S.D.	Total		Total Annual	Total Summer	Total Winter
School District & Taxable Status	Gov't Unit	Village	Library	Name	Authority	County	School	Name	I.S.D.	SET	Levy	Levy	Levy
Deep River Township Standish-Sterling School District [Non-PRE] Standish-Sterling School District [PRE] Standish-Sterling School District [Com. Personal] Standish-Sterling School District [Ind. Personal]	4.9750 4.9750 4.9750 4.9750		0.4912 0.4912 0.4912 0.4912			10.9000 10.9000 10.9000 10.9000	21.0000 3.0000 9.0000 3.0000	Bay Arenac ISD	4.9153 4.9153 4.9153 4.9153	6.0000 6.0000 6.0000 0.0000	48.2815 30.2815 36.2815 24.2815	5.2000 5.2000 5.2000 5.2000	43.0815 25.0815 31.0815 19.0815
Lincoln Township Standish-Sterling School District [Non-PRE] Standish-Sterling School District [PRE] Standish-Sterling School District [Com. Personal] Standish-Sterling School District [Ind. Personal]	2.0000 2.0000 2.0000 2.0000		0.4912 0.4912 0.4912 0.4912			10.9000 10.9000 10.9000 10.9000	21.0000 3.0000 9.0000 3.0000	Bay Arenac ISD	4.9153 4.9153 4.9153 4.9153	6.0000 6.0000 6.0000 0.0000	45.3065 27.3065 33.3065 21.3065	5.2000 5.2000 5.2000 5.2000	40.1065 22.1065 28.1065 16.1065
Mason Township Whittemore-Prescot School District [Non-PRE] Whittemore-Prescot School District [PRE] Whittemore-Prescot School District [Com. Personal] Whittemore-Prescot School District [Ind. Personal]	1.9670 1.9670 1.9670 1.9670		0.4912 0.4912 0.4912 0.4912			10.9000 10.9000 10.9000 10.9000	21.2500 3.2500 9.2500 3.2500	losco ISD	1.6488 1.6488 1.6488 1.6488	6.0000 6.0000 6.0000 0.0000	42.2570 24.2570 30.2570 18.2570	5.2000 5.2000 5.2000 5.2000	37.0570 19.0570 25.0570 13.0570
Standish-Sterling School District [Non-PRE] Standish-Sterling School District [PRE] Standish-Sterling School District [Com. Personal] Standish-Sterling School District [Ind. Personal]	1.9670 1.9670 1.9670 1.9670		0.4912 0.4912 0.4912 0.4912			10.9000 10.9000 10.9000 10.9000	21.0000 3.0000 9.0000 3.0000	BayArenac ISD	4.9153 4.9153 4.9153 4.9153	6.0000 6.0000 6.0000 0.0000	45.2735 27.2735 33.2735 21.2735	5.2000 5.2000 5.2000 5.2000	40.0735 22.0735 28.0735 16.0735
Moffatt Township Standish-Sterling School District [Non-PRE] Standish-Sterling School District [PRE] Standish-Sterling School District [Com. Personal] Standish-Sterling School District [Ind. Personal]	5.0000 5.0000 5.0000 5.0000		0.4912 0.4912 0.4912 0.4912			10.9000 10.9000 10.9000 10.9000	21.0000 3.0000 9.0000 3.0000	Bay Arenac ISD	4.9153 4.9153 4.9153 4.9153	6.0000 6.0000 6.0000 0.0000	48.3065 30.3065 36.3065 24.3065	5.2000 5.2000 5.2000 5.2000	43.1065 25.1065 31.1065 19.1065
Sims Township Au Gres-Sims School District [Non-PRE] Au Gres-Sims School District [PRE] Au Gres-Sims School District [Com. Personal] Au Gres-Sims School District [Ind. Personal]	3.9940 3.9940 3.9940 3.9940 3.9940		0.4912 0.4912 0.4912 0.4912	losco- Arenac Library	0.9908 0.9908 0.9908 0.9908 0.9908	10.9000 10.9000 10.9000 10.9000	20.0000 2.0000 8.0000 2.0000	Bay Arenac ISD	4.9153 4.9153 4.9153 4.9153	6.0000 6.0000 6.0000 0.0000	46.3005 28.3005 34.3005 22.3005	25.2000 7.2000 13.2000 7.2000	21.1005 21.1005 21.1005 15.1005
Standish Township Standish-Sterling School District [Non-PRE] Standish-Sterling School District [PRE] Standish-Sterling School District [Com. Personal] Standish-Sterling School District [Ind. Personal]	1.9962 1.9962 1.9962 1.9962		0.4912 0.4912 0.4912 0.4912			10.9000 10.9000 10.9000 10.9000	21.0000 3.0000 9.0000 3.0000	Bay Arenac ISD	4.9153 4.9153 4.9153 4.9153	6.0000 6.0000 6.0000 0.0000	45.3027 27.3027 33.3027 21.3027	5.2000 5.2000 5.2000 5.2000	40.1027 22.1027 28.1027 16.1027

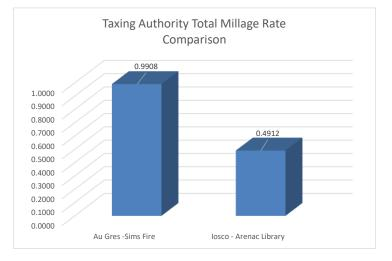
Government Unit	Total	Total	Total	Authority	Total	Total	Total	I.S.D.	Total		Total Annual	Total Summer	Total Winter
School District & Taxable Status	Gov't Unit	Village	Library	Name	Authority	County	School	Name	I.S.D.	SET	Levy	Levy	Levy
Turner Township													
Au Gres-Sims School District [Non-PRE]	2.9978		0.4912			10.9000	20.0000		4.9153	6.0000	45.3043	25.2000	20.1043
Au Gres-Sims School District [PRE]	2.9978		0.4912			10.9000	2.0000	Bay	4.9153	6.0000	27.3043	7.2000	20.1043
Au Gres-Sims School District [Com. Personal]	2.9978		0.4912			10.9000	8.0000	Arenac ISD	4.9153	6.0000	33.3043	13.2000	20.1043
Au Gres-Sims School District [Ind. Personal]	2.9978		0.4912			10.9000	2.0000		4.9153	0.0000	21.3043	7.2000	14.1043
Whittemore-Prescot School District [Non-PRE]	2.9978		0.4912			10.9000	21.2500		1.6488	6.0000	43.2878	5.2000	38.0878
Whittemore-Prescot School District [PRE]	2.9978		0.4912			10.9000	3.2500	losco ISD	1.6488	6.0000	25.2878	5.2000	20.0878
Whittemore-Prescot School District [Com. Personal]	2.9978		0.4912			10.9000	9.2500	10300 130	1.6488	6.0000	31.2878	5.2000	26.0878
Whittemore-Prescot School District [Ind. Personal]	2.9978		0.4912			10.9000	3.2500		1.6488	0.0000	19.2878	5.2000	14.0878
Whitney Township													
Au Gres-Sims School District [Non-PRE]	2.2138		0.4912			10.9000	20.0000		4.9153	6.0000	44.5203	25.2000	19.3203
Au Gres-Sims School District [PRE]	2.2138		0.4912			10.9000	2.0000	Bay	4.9153	6.0000	26.5203	7.2000	19.3203
Au Gres-Sims School District [Com. Personal]	2.2138		0.4912			10.9000	8.0000	Arenac ISD	4.9153	6.0000	32.5203	13.2000	19.3203
Au Gres-Sims School District [Ind. Personal]	2.2138		0.4912			10.9000	2.0000		4.9153	0.0000	20.5203	7.2000	13.3203
Tawas School District [Non-PRE]	2.2138		0.4912			10.9000	19.5991		1.6488	6.0000	40.8529	24.7991	16.0538
Tawas School District [PRE]	2.2138		0.4912			10.9000	1.5991	losco ISD	1.6488	6.0000	22.8529	6.7991	16.0538
Tawas School District [Com. Personal]	2.2138		0.4912			10.9000	7.5991	10500 13D	1.6488	6.0000	28.8529	12.7991	16.0538
Tawas School District [Ind. Personal]	2.2138		0.4912			10.9000	1.5991		1.6488	0.0000	16.8529	6.7991	10.0538
Au Gres City													
Au Gres-Sims School District [Non-PRE]	16.7558		0.4912		0.9908	10.9000	20.0000		4.9153	6.0000	59.0623	41.9558	17.1065
Au Gres-Sims School District [PRE]	16.7558		0.4912	losco-	0.9908	10.9000	2.0000	Bay	4.9153	6.0000	41.0623	23.9558	17.1065
Au Gres-Sims School District [Com. Personal]	16.7558		0.4912	Arenac	0.9908	10.9000	8.0000	Arenac ISD	4.9153	6.0000	47.0623	29.9558	17.1065
Au Gres-Sims School District [Ind. Personal]	16.7558		0.4912	Library	0.9908	10.9000	2.0000		4.9153	0.0000	35.0623	23.9558	11.1065
Omer City													
Standish-Sterling School District [Non-PRE]	16.3620		0.4912			10.9000	21.0000		4.9153	6.0000	59.6685	5.2000	54.4685
Standish-Sterling School District [PRE]	16.3620		0.4912			10.9000	3.0000	Bay	4.9153	6.0000	41.6685	5.2000	36.4685
Standish-Sterling School District [Com. Personal]	16.3620		0.4912			10.9000	9.0000	Arenac ISD	4.9153	6.0000	47.6685	5.2000	42.4685
Standish-Sterling School District [Ind. Personal]	16.3620		0.4912			10.9000	3.0000		4.9153	0.0000	35.6685	5.2000	30.4685

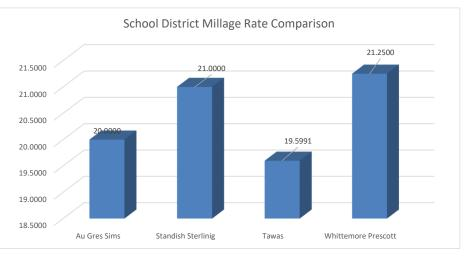
Government Unit School District & Taxable Status	Total Gov't Unit	Total Village	Total Library	Authority Name	Total Authority	Total County	Total School	I.S.D. Name	Total I.S.D.	SET	Total Annual Levy	Total Summer Levy	Total Winter Levy
Standish City Standish-Sterling School District [Non-PRE] Standish-Sterling School District [PRE] Standish-Sterling School District [Com. Personal] Standish-Sterling School District [Ind. Personal]	17.9742 17.9742 17.9742 17.9742		0.4912 0.4912 0.4912 0.4912			10.9000 10.9000 10.9000 10.9000	21.0000 3.0000 9.0000 3.0000	Bay Arenac ISD	4.9153 4.9153 4.9153 4.9153	6.0000 6.0000 6.0000 0.0000	61.2807 43.2807 49.2807 37.2807	23.1742 23.1742 23.1742 23.1742 23.1742	38.1065 20.1065 26.1065 14.1065
Sterling Village (Deep River Twp) Standish-Sterling School District [Non-PRE] Standish-Sterling School District [PRE] Standish-Sterling School District [Com. Personal] Standish-Sterling School District [Ind. Personal]	4.9750 4.9750 4.9750 4.9750	12.1416 12.1416 12.1416 12.1416 12.1416	0.4912 0.4912 0.4912 0.4912 0.4912			10.9000 10.9000 10.9000 10.9000	21.0000 3.0000 9.0000 3.0000	Bay Arenac ISD	4.9153 4.9153 4.9153 4.9153	6.0000 6.0000 6.0000 0.0000	60.4231 42.4231 48.4231 36.4231	17.3416 17.3416 17.3416 17.3416	43.0815 25.0815 31.0815 19.0815
Turner Village (Turner Twp) Au Gres-Sims School District [Non-PRE] Au Gres-Sims School District [PRE] Au Gres-Sims School District [Com. Personal] Au Gres-Sims School District [Ind. Personal] Standish-Sterling School District [PRE] Standish-Sterling School District [PRE] Standish-Sterling School District [PRE]	2.9978 2.9978 2.9978 2.9978 2.9978 2.9978 2.9978 2.9978	12.7509 12.7509 12.7509 12.7509 12.7509 12.7509 12.7509 12.7509	0.4912 0.4912 0.4912 0.4912 0.4912 0.4912 0.4912			10.9000 10.9000 10.9000 10.9000 10.9000 10.9000 10.9000	20.0000 2.0000 8.0000 2.0000 21.0000 3.0000 9.0000	Bay Arenac ISD Bay Arenac ISD	4.9153 4.9153 4.9153 4.9153 4.9153 4.9153 4.9153	6.0000 6.0000 6.0000 0.0000 6.0000 6.0000	58.0552 40.0552 46.0552 34.0552 59.0552 41.0552 47.0552	37.9509 19.9509 25.9509 19.9509 17.9509 17.9509 17.9509	20.1043 20.1043 20.1043 14.1043 41.1043 23.1043
Standish-Sterling School District [Com. Personal] Standish-Sterling School District [Ind. Personal] Twining Village (Mason Twp) Standish-Sterling School District [Non-PRE] Standish-Sterling School District [PRE] Standish-Sterling School District [Com. Personal] Standish-Sterling School District [Ind. Personal]	2.9978 2.9978 1.9670 1.9670 1.9670 1.9670	12.7509 12.7509 13.5782 13.5782 13.5782 13.5782 13.5782	0.4912 0.4912 0.4912 0.4912 0.4912 0.4912			10.9000 10.9000 10.9000 10.9000 10.9000	21.0000 3.0000 3.0000 9.0000 3.0000	Bay Arenac ISD	4.9153 4.9153 4.9153 4.9153 4.9153 4.9153	6.0000 0.0000 6.0000 6.0000 6.0000 0.0000	47.0552 35.0552 58.8517 40.8517 46.8517 34.8517	17.9509 17.9509 18.7782 18.7782 18.7782 18.7782	29.1043 17.1043 40.0735 22.0735 28.0735 16.0735
Twining Village (Turner Twp) Au Gres-Sims School District [Non-PRE] Au Gres-Sims School District [PRE] Au Gres-Sims School District [Com. Personal] Au Gres-Sims School District [Ind. Personal]	2.9978 2.9978 2.9978 2.9978 2.9978	13.5782 13.5782 13.5782 13.5782 13.5782	0.4912 0.4912 0.4912 0.4912			10.9000 10.9000 10.9000 10.9000	20.0000 2.0000 8.0000 2.0000	Bay Arenac ISD	4.9153 4.9153 4.9153 4.9153	6.0000 6.0000 6.0000 0.0000	58.8825 40.8825 46.8825 34.8825	38.7782 20.7782 26.7782 20.7782	20.1043 20.1043 20.1043 14.1043

Government Unit	School	ISI	D	Total G	ov't Unit	Author	ity
School District & Taxable Status Adams Township				All Property	\$18,619,432	+	
Standish-Sterling School District [Non-PRE] Standish-Sterling School District [PRE] Standish-Sterling School District [Com. Personal] Standish-Sterling School District [Ind. Personal]	\$6,313,358 \$12,000,474 \$305,600 \$0 \$18,619,432	Bay Arenac ISD	\$18,619,432	Real Only	\$16,207,832		
Arenac Township Au Gres-Sims School District [Non-PRE] Au Gres-Sims School District [PRE] Au Gres-Sims School District [Com. Personal] Au Gres-Sims School District [Ind. Personal]	\$1,182,254 \$1,251,194 \$0 \$0 \$2,433,448	Bay Arenac ISD	\$2,433,448	All Property Real Only	\$28,685,983 \$25,642,483		
Standish-Sterling School District [Non-PRE] Standish-Sterling School District [PRE] Standish-Sterling School District [Com. Personal] Standish-Sterling School District [Ind. Personal]	\$9,197,364 \$16,851,171 \$151,500 \$52,500 \$26,252,535	Bay Arenac ISD	\$26,252,535				
Au Gres Township Au Gres-Sims School District [Non-PRE] Au Gres-Sims School District [PRE] Au Gres-Sims School District [Com. Personal] Au Gres-Sims School District [Ind. Personal]	\$23,279,716 \$23,607,093 \$1,010,600 \$500 \$47,897,909	Bay Arenac ISD	\$47,897,909	All Property Real Only	\$47,897,909 \$44,759,609	Au Gres-Sims Fire	\$47,897,909
Clayton Township Standish-Sterling School District [Non-PRE] Standish-Sterling School District [PRE] Standish-Sterling School District [Com. Personal] Standish-Sterling School District [Ind. Personal]	\$9,218,050 \$17,539,796 \$1,100 \$42,500 \$26,801,446	Bay Arenac ISD	\$26,801,446	All Property Real Only	\$31,620,943 \$29,937,943		
Whittemore-Prescot School District [Non-PRE] Whittemore-Prescot School District [PRE] Whittemore-Prescot School District [Com. Personal] Whittemore-Prescot School District [Ind. Personal]	\$1,998,585 \$2,820,912 \$0 \$0 \$4,819,497	losco ISD	\$4,819,497				
Deep River Township Standish-Sterling School District [Non-PRE] Standish-Sterling School District [PRE] Standish-Sterling School District [Com. Personal] Standish-Sterling School District [Ind. Personal]	\$17,062,031 \$38,611,190 \$46,700 \$111,600 \$55,831,521	Bay Arenac ISD	\$55,831,521	All Property Real Only	\$55,831,521 \$53,013,321		
Lincoln Township Standish-Sterling School District [Non-PRE] Standish-Sterling School District [PRE] Standish-Sterling School District [Com. Personal] Standish-Sterling School District [Ind. Personal]	\$8,220,995 \$19,083,919 \$1,280,900 \$300 \$28,586,114	Bay Arenac ISD	\$28,586,114	All Property Real Only	\$28,586,114 \$25,609,614		
Mason Township Standish-Sterling School District [Non-PRE] Standish-Sterling School District [PRE] Standish-Sterling School District [Com. Personal] Standish-Sterling School District [Ind. Personal]	\$6,117,373 \$10,688,807 \$24,200 \$0 \$16,830,380	Bay Arenac ISD	\$16,830,380	All Property Real Only	\$22,423,916 \$20,514,516		
Whittemore-Prescot School District [Non-PRE] Whittemore-Prescot School District [PRE] Whittemore-Prescot School District [Com. Personal] Whittemore-Prescot School District [Ind. Personal]	\$1,717,647 \$3,875,889 \$0 \$0 \$5,593,536	losco ISD	\$5,593,536				
Moffatt Township Standish-Sterling School District [Non-PRE] Standish-Sterling School District [PRE] Standish-Sterling School District [Com. Personal] Standish-Sterling School District [Ind. Personal]	\$29,571,483 \$25,505,274 \$303,800 \$0 \$55,380,557	Bay Arenac ISD	\$55,380,557	All Property Real Only	\$55,380,557 \$49,572,757		
Sims Township Au Gres-Sims School District [Non-PRE] Au Gres-Sims School District [PRE] Au Gres-Sims School District [Com. Personal] Au Gres-Sims School District [Ind. Personal]	\$56,039,445 \$35,907,328 \$328,600 \$0 \$92,275,373	Bay Arenac ISD	\$92,275,373	All Property Real Only	\$92,275,373 \$89,387,873	Au Gres-Sims Fire	\$92,275,373
Standish Township Standish-Sterling School District [Non-PRE] Standish-Sterling School District [PRE] Standish-Sterling School District [Com. Personal] Standish-Sterling School District [Ind. Personal]	\$20,638,327 \$31,739,291 \$698,500 \$0 \$53,076,118	Bay Arenac ISD	\$53,076,118	All Property Real Only	\$53,076,118 \$45,810,318		

Turner Township				All Property	\$25,840,622		
Au Gres-Sims School District [Non-PRE]	\$10,615,580	Bay Arenac ISD	\$25,817,159	Real Only	\$20,217,022		
Au Gres-Sims School District [PRE]	\$15,101,179		*==;= ;		*======		
Au Gres-Sims School District [Com. Personal]	\$100,400						
Au Gres-Sims School District [Ind. Personal]	\$0						
	\$25,817,159						
Whittemore-Prescot School District [Non-PRE]	\$2,700	losco ISD	\$23,463				
Whittemore-Prescot School District [PRE]	\$20,763		4==,				
Whittemore-Prescot School District [Com. Personal]	\$0						
Whittemore-Prescot School District [Ind. Personal]	\$0						
	\$23,463						
Whitney Township				All Property	\$80,030,986		
Au Gres-Sims School District [Non-PRE]	\$21,834,314	Bay Arenac ISD	\$39,685,532	Real Only	\$75,766,586		
Au Gres-Sims School District [PRE]	\$17,742,718	,					
Au Gres-Sims School District [Com. Personal]	\$108,500						
Au Gres-Sims School District [Ind. Personal]	\$0						
	\$39,685,532						
Tawas School District [Non-PRE]	\$23,459,066	losco ISD	\$40,345,454			1	
Tawas School District [PRE]	\$16,841,788						
Tawas School District [Com. Personal]	\$44,600						
Tawas School District [Ind. Personal]	\$0						
	\$40,345,454						
Au Gres City				All Property	\$28,147,446		
Au Gres-Sims School District [Non-PRE]	\$16,168,912	Bay Arenac ISD	\$28,147,446	Real Only	\$26,850,946	Au Gres-Sims Fire	\$28,147,446
Au Gres-Sims School District [PRE]	\$11,800,834			-			
Au Gres-Sims School District [Com. Personal]	\$150,100						
Au Gres-Sims School District [Ind. Personal]	\$27,600						
	\$28,147,446						
Omer City				All Property	\$6,272,403		
Standish-Sterling School District [Non-PRE]	\$3,389,193	Bay Arenac ISD	\$6,272,403	Real Only	\$5,161,703		
Standish-Sterling School District [PRE]	\$2,770,510						
Standish-Sterling School District [Com. Personal]	\$112,700						
Standish-Sterling School District [Ind. Personal]	\$0						
	\$6,272,403						
Standish City				All Property	\$39,454,552		
Standish-Sterling School District [Non-PRE]	\$25,611,796	Bay Arenac ISD	\$39,454,552	Real Only	\$34,831,152		
Standish-Sterling School District [PRE]	\$11,285,656						
Standish-Sterling School District [Com. Personal]	\$2,034,300						
Standish-Sterling School District [Ind. Personal]	\$522,800						
	\$39,454,552						
Village of Sterling	8,123,120						
Village of Turner	2,132,971						
Village of Twining - Mason	1,144,944						
Village of Twining - Turner	2,769,084						







Adams Township (001)

			Amount of	2021 Taxable	Estimate of	Total Tax	Total Est.
Taxing Entity	Name	Purpose of Tax	Tax Mills	Valuation	Tax Dollars	Mills	Tax Dollars
		Operating	5.2000	\$18,619,432	\$96,821	10.9000	\$202 <i>,</i> 952
		Ambulance	0.7500		\$13,965		
		Road Patrol	1.2500		\$23,274		
County	Arenac	E-911	1.3500		\$25,136		
		Senior	0.7500		\$13,965		
		Road Repair	1.0000		\$18,619		
		Transportation	0.6000		\$11,172		
		Operating	1.0000	\$18,619,432	\$18,619	1.0000	\$18,619
Township	Adams						
Tauwahin		Fire PA 33 (real only)	1.0000	\$16,207,832	\$16,208	1.0000	\$16,208
Township							
Special	Adams						
Assessments							
		Total Non-PRE	21.0000	\$6,313,358	\$132,581		\$171,332
School		Total PRE	3.0000	\$12,000,474	\$36,001		
District	Standish-Sterling	Total Com Personal	9.0000	\$305,600	\$2,750		
District		Total Ind Personal	3.0000	\$0	\$0		
		TOTAL COMBINED		\$18,619,432			
Interm. School	Bay Arenac	Operating	0.1887	\$18,619,432	\$3,513	4.9153	\$91,520
interni. School	Day Arenac	Extra Voted	4.7266	\$10,019,452	\$88,007	4.9155	Ş91,520
			4.7200		388,007		
State Education	Michigan	State Education Tax	6.0000	\$18,619,432			\$111,717
Library	losco-Arenac	Operating & Ex Voted	0.4912	\$18,619,432			\$9,146
		<u></u>				1	
	ble Status by School		Summer	Winter		Total	
	g School District [N		5.2000	39.1065		44.3065	
	g School District [Pl	-	5.2	21.1065		26.3065	
	g School District [Co	-	5.2	27.1065		32.3065	
Standish-Sterlin	g School District [In	d. Personal]	5.2	15.1065		20.3065	

Arenac Township (002)

			Amount of	2021 Taxable	Estimate of	Total Tax	Total Est.
Taxing Entity	Name	Purpose of Tax	Tax Mills	Valuation	Tax Dollars	Mills	Tax Dollars
		Operating	5.2000	\$28,685,983	\$149,167	10.9000	\$312,677
		Ambulance	0.7500		\$21,514		
		Road Patrol	1.2500		\$35,857		
County	Arenac	E-911	1.3500		\$38,726		
		Senior	0.7500		\$21,514		
		Road Repair	1.0000		\$28,686		
		Transportation	0.6000		\$17,212		
		Operating	0.9997	\$28,685,983	\$28,677	2.9991	\$86,032
		Fire	0.9997	+,,	\$28,677		+,
		Roads	0.9997		\$28,677		
Township	Arenac				+,		
						0.0000	\$0
Township						0.0000	ŞU
Special	Arenac						
Assessments							
		Total Non-PRE	20.0000	\$1,182,254	\$23,645		\$26,147
Cabaal		Total PRE	2.0000	\$1,251,194	\$2,502		-
School	Au Gres-Sims	Total Com Personal	8.0000	\$0	\$0		
District		Total Ind Personal	2.0000	\$0	\$0		
		TOTAL COMBINED		\$2,433,448			
		Total Non-PRE	21.0000	\$9,197,364	\$193,145		\$245,219
School		Total PRE	3.0000	\$16,851,171	\$50,554		
District	Standish-Sterling	Total Com Personal	9.0000	\$151,500	\$1,364		
DISTLICT		Total Ind Personal	3.0000	\$52,500	\$158		
		TOTAL COMBINED		\$26,252,535			
Interm. School	Bay Arenac	Operating	0.1887	\$28,685,983	\$5,413	4.9153	\$141,000
interni. School	Day Arenat	Extra Voted	4.7266	220,003,905		4.7133	3141,000
			4./200		\$135,587		
State Education	Michigan	State Education Tax	6.0000	\$28,633,483			\$171,801
P							

Arenac Township (002)

			Amount of		Estimate of	Total Tax	Total Est.
Taxing Entity	Name	Purpose of Tax	Tax Mills	#REF!	Tax Dollars	Mills	Tax Dollars
Library	losco-Arenac	Operating & Ex Voted	0.4912	\$28,685,983			\$14,091
Totals for Taxab	le Status by School D	District	Summer	Winter		Total	
Au Gres-Sims Sc	hool District [Non-PF	RE]	25.2000	20.1056		45.3056	
Au Gres-Sims Sc	hool District [PRE]		7.2	20.1056		27.3056	
Au Gres-Sims Sc	hool District [Com. P	ersonal]	13.2	20.1056		33.3056	
Au Gres-Sims Sc	hool District [Ind. Pe	rsonal]	7.2	14.1056		21.3056	
Standish-Sterlin	g School District [No	n-PRE]	5.2000	41.1056		46.3056	
Standish-Sterling	g School District [PRI	=]	5.2	23.1056		28.3056	
Standish-Sterling	g School District [Cor	n. Personal]	5.2	29.1056		34.3056	
Standish-Sterlin	g School District [Ind	. Personal]	5.2	17.1056		22.3056	

Au Gres Township (003)

			Amount of	2021 Taxable	Estimate of	Total Tax	Total Est.
Taxing Entity	Name	Purpose of Tax	Tax Mills	Valuation	Tax Dollars	Mills	Tax Dollars
		Operating	5.2000	\$47,897,909	\$249,069	10.9000	\$522 <i>,</i> 087
		Ambulance	0.7500		\$35,923		
		Road Patrol	1.2500		\$59,872		
County	Arenac	E-911	1.3500		\$64,662		
		Senior	0.7500		\$35,923		
		Road Repair	1.0000		\$47,898		
		Transportation	0.6000		\$28,739		
		Operating	0.9634	\$47,897,909	\$46,145	5.3522	\$256,359
		Roads	1.9506		\$93 <i>,</i> 430		
		Mosquito	1.4629		\$70,070		
Township	Au Gres	Ditching	0.9753		\$46,715		
						0.0000	\$0
Township						0.0000	ΨŲ
Special	Au Gres						
Assessments							
		Total Non-PRE	20.0000	\$23,279,716	\$465,594		\$520,894
		Total PRE	2.0000	\$23,607,093	\$47,214		. ,
School	Au Gres-Sims	Total Com Personal	8.0000	\$1,010,600	\$8,085		
District		Total Ind Personal	2.0000	\$500	\$1		
		TOTAL COMBINED		\$47,897,909	•		
Interm. School	Bay Arenac	Operating	0.1887	\$47,897,909	\$9,038	4.9153	\$235,433
interni. School	bay Archae	Extra Voted	4.7266	ÇOÇ, 1 CO, 1 - Ç	\$226,394	4.5155	<i>7233,</i> 433
State Education	Michigan	State Education Tax	6.0000	\$47,897,409			\$287,384
	- 0-						
Library	losco-Arenac	Operating & Ex Voted	0.4912	\$47,897,909			\$23,527
Authority	Au Gres-Sims Fire	Operating & Ex Voted	0.9908	\$47,897,909			\$47,457
Totals for Taxal	ole Status by Schoo	ol District	Summer	Winter		Total	
	chool District [Non		25.2000	22.4587		47.6587	
	chool District [PRE]	-	7.2	22.4587		29.6587	
	chool District [Com		13.2	22.4587		35.6587	
	chool District [Ind.	-	7.2	16.4587		23.6587	

Clayton Township (004)

			Amount of	2021 Taxable	Estimate of	Total Tax	Total Est.
Taxing Entity	Name	Purpose of Tax	Tax Mills	Valuation	Tax Dollars	Mills	Tax Dollars
		Operating	5.2000	\$31,620,943	\$164,429	10.9000	\$344,668
		Ambulance	0.7500		\$23,716		
		Road Patrol	1.2500		\$39 <i>,</i> 526		
County	Arenac	E-911	1.3500		\$42,688		
		Senior	0.7500		\$23,716		
		Road Repair	1.0000		\$31,621		
		Transportation	0.6000		\$18,973		
		Operating	1.0000	\$31,620,943	\$31,621	1.9855	\$62,783
		Roads	0.9855	+	\$31,162		
Township	Clayton						
		Fire PA 33 (real only)	1.0000	\$29,937,943	\$29,938	1.0000	\$29,938
Township		The FA 55 (real only)	1.0000	ŞZ9,937,943	729,930	1.0000	<i>723,33</i> 8
Special	Clayton						
Assessments							
		Total Non-PRE	21.0000	\$9,218,050	\$193,579		\$246,336
		Total PRE	3.0000	\$9,218,030	\$195,579 \$52,619		\$240, 330
School	Standish-Sterling	Total Com Personal	9.0000	\$1,100	\$52,619 \$10		
District	Stanuish-Sterning	Total Ind Personal	3.0000	\$1,100 \$42,500	\$10		
			5.0000		Ş120		
		TOTAL COMBINED		\$26,801,446			
		Total Non-PRE	21.2500	\$1,998,585	\$42,470		\$51,638
School	Whittemore-	Total PRE	3.2500	\$2,820,912	\$9,168		
District	Prescott	Total Com Personal	9.2500	\$0	\$0		
		Total Ind Personal	3.2500	\$0	\$0		
		TOTAL COMBINED		\$4,819,497			
Interm. School	Bay Arenac	Operating	0.1887	\$26,801,446	\$5,057	4.9153	\$131,737
		Extra Voted	4.7266		\$126,680		
Interm. School	losco ISD	Operating	0.2119	\$4,819,497	\$1,021	1.6488	\$39,532
		Extra Voted	1.4369		\$38,511		
State Education	Michigan	State Education Tax	6.0000	\$31,578,443			\$189,471
Library	losco-Arenac	Operating & Ex Voted	0.4912	\$31,620,943			\$15,532

		2021 Ad Valorem Tax
Summer	Winter	Total
5.2000	40.0920	45.2920
5.2	22.0920	27.2920
5.2	28.0920	33.2920
5.2	16.0920	21.2920
5.2000	37.0755	42.2755
5.2	19.0755	24.2755
5.2	25.0755	30.2755
5.2	13.0755	18.2755
	5.2000 5.2 5.2 5.2 5.2 5.2000 5.2 5.2	5.2000 40.0920 5.2 22.0920 5.2 28.0920 5.2 16.0920 5.2000 37.0755 5.2 19.0755 5.2 25.0755

Deep River Township (005)

			Amount of	2021 Taxable	Estimate of	Total Tax	Total Est.
Taxing Entity	Name	Purpose of Tax	Tax Mills	Valuation	Tax Dollars	Mills	Tax Dollars
	Nume	Operating	5.2000	\$55,831,521	\$290,324	10.9000	\$608,564
		Ambulance	0.7500	<i>\$33,631,321</i>	\$41,874	10.5000	<i>çccc,cc</i> :
		Road Patrol	1.2500		\$69,789		
County	Arenac	E-911	1.3500		\$75,373		
county		Senior	0.7500		\$41,874		
		Road Repair	1.0000		\$55,832		
		Transportation	0.6000		\$33,499		
					1,		
		Operating	0.9950	\$55,831,521	\$55,552	4.9750	\$277,762
		Roads	0.9950		\$55 <i>,</i> 552		
		Mosquito	0.9950		\$55 <i>,</i> 552		
Township	Deep River	Gypsy Moth	1.9900		\$111,105		
Township		Fire PA 33 (real only)	1.0000	\$53,013,321	\$53,013	1.0000	\$53,013
Special	Deep River						
Assessments							
		Operating	12.1416	\$8,123,120	\$98,628	12.1416	\$98,628
Village	Sterling			+-,,			
		Total Non-PRE	21.0000	\$17,062,031	\$358,303		\$474,891
School		Total PRE	3.0000	\$38,611,190	\$115,834		
	Standish-Sterling	Total Com Personal	9.0000	\$46,700	\$420		
District		Total Ind Personal	3.0000	\$111,600	\$335		
		TOTAL COMBINED		\$55,831,521			
				4	4		
Interm. School	Bay Arenac	Operating	0.1887	\$55,831,521	\$10,535	4.9153	\$274,429
		Extra Voted	4.7266		\$263,893		
State Education	Michigan	State Education Tax	6.0000	\$55,719,921			\$334,320
				1			1 /
Library	losco-Arenac	Operating & Ex Voted	0.4912	\$55,831,521			\$27,424
Tabala fau Taura		District	C	\\/:+		Tatal	
	ble Status by School		Summer	Winter		Total	
	ng School District [N		5.2000	43.0815		48.2815	
	ng School District [P	-	5.2	25.0815		30.2815	
	ng School District [C	-	5.2	31.0815		36.2815	
Standish-Sterli	ng School District [In	id. Personal]	5.2	19.0815		24.2815	
		Sterling Village					
	ble Status by School		Summer	Winter		Total	
	ng School District [N	-	17.3416	43.0815		60.4231	
	ng School District [P	-	17.3416	25.0815		42.4231	
	ng School District [C	-	17.3416	31.0815		48.4231	
Standish-Sterli	ng School District [In	id. Personal]	17.3416	19.0815		36.4231	

Lincoln Township (006)

			Amount of	2021 Taxable	Estimate of	Total Tax	Total Est.
Taxing Entity	Name	Purpose of Tax	Tax Mills	Valuation	Tax Dollars	Mills	Tax Dollars
		Operating	5.2000	\$28,586,114	\$148,648	10.9000	\$311,589
		Ambulance	0.7500		\$21,440		
		Road Patrol	1.2500		\$35,733		
County	Arenac	E-911	1.3500		\$38,591		
		Senior	0.7500		\$21,440		
		Road Repair	1.0000		\$28,586		
		Transportation	0.6000		\$17,152		
		Orecreting	1 0000	620 F0C 114	620 F0C	2 0000	657 472
		Operating	1.0000	\$28,586,114	\$28,586	2.0000	\$57 <i>,</i> 172
		Roads	1.0000		\$28,586		
Township	Lincoln						
Township		Fire PA 33 (real only)	1.0000	\$25,609,614	\$25,610	1.0000	\$25,610
Special	Lincoln						
Assessments							
<u> </u>							
		Total Non-PRE	21.0000	\$8,220,995	\$172,641		\$241,422
Calca al		Total PRE	3.0000	\$19,083,919	\$57,252		
School	Standish-Sterling	Total Com Personal	9.0000	\$1,280,900	\$11,528		
District	Ū	Total Ind Personal	3.0000	\$300	\$1		
		TOTAL COMBINED		\$28,586,114			
				1 - / /			
Interm. School	Bay Arenac	Operating	0.1887	\$28,586,114	\$5 <i>,</i> 394	4.9153	\$140,509
		Extra Voted	4.7266		\$135,115		
State Education	Michigan	State Education Tax	6.0000	\$28,585,814			\$171,515
Library	losco-Arenac	Operating & Ex Voted	0.4912	\$28,586,114			\$14,041
, ,							. , .
	ole Status by Schoo		Summer	Winter		Total	
Standish-Sterlin	ng School District [N	Non-PRE]	5.2000	40.1065		45.3065	
	ng School District [F		5.2	22.1065		27.3065	
Standish-Sterlin	ng School District [C	Com. Personal]	5.2	28.1065		33.3065	
Standish-Sterlin	ng School District [I	nd. Personal]	5.2	16.1065		21.3065	
l							

Mason Townshi	ip (007)						alorem Taxes
			Amount of	2021 Taxable	Estimate of		Total Est. Tax
Taxing Entity	Name	Purpose of Tax	Tax Mills	Valuation	Tax Dollars	Mills	Dollars
		Operating	5.2000	\$22,423,916	\$116,604	10.9000	\$244,421
		Ambulance	0.7500		\$16,818		
~ .		Road Patrol	1.2500		\$28,030		
County	Arenac	E-911	1.3500		\$30,272		
		Senior	0.7500		\$16,818		
		Road Repair	1.0000		\$22,424		
		Transportation	0.6000		\$13,454		
		Operating	0.9835	\$22,423,916	\$22,054	1.9670	\$44,108
		Roads	0.9835		\$22,054		
Township	Mason						
Township						0.0000	\$0
Special	Mason						
Assessments							
		Operating	13.5782	\$1,144,944	\$15,546	13.5782	\$15,546
Village	Twining						
		Total Non-PRE	21.0000	\$6,117,373	\$128,465		\$160,749
		Total PRE	3.0000	\$10,688,807	\$128,465		\$100,749
School	Standish-Sterling	Total Com Personal	9.0000	\$10,688,807 \$24,200	\$32,000 \$218		
District	Stanuish-Sterning	Total Ind Personal			\$218 \$0		
			3.0000	\$0	ŞU		
		TOTAL COMBINED		\$16,830,380			
		Total Non-PRE	21.2500	\$1,717,647	\$36,500		\$49,097
School	Whittemore-	Total PRE	3.2500	\$3,875,889	\$12,597		
District	Prescott	Total Com Personal	9.2500	\$0	\$0		
District	Trescott	Total Ind Personal	3.2500	\$0	\$0		
		TOTAL COMBINED		\$5,593,536			
Interm. School	Bay Arenac	Operating	0.1887	\$16,830,380	\$3,176	4.9153	\$82,726
	-	Extra Voted	4.7266		\$79,550		· · ·
Interm. School	losco ISD	Operating	0.2119	\$5,593,536	\$1,185	1.6488	\$9,223
		Extra Voted	1.4369	· ,	\$8,037		, -,
State Education	Michigan	State Education Tax	6.0000	\$22,423,916			\$134,543
Library	losco-Arenac	Operating & Ex Voted	0.4912	\$22,423,916			\$11,015
Library	losco-Arenac	Operating & Ex Voted	0.4912	\$22,423,916			Ş11,0

Totals for Taxable Status by School District	Summer	Winter	Total
Whittemore-Prescott School District [Non-PRE]	5.2000	37.0570	42.2570
Whittemore-Prescott School District [PRE]	5.2	19.0570	24.2570
Whittemore-Prescott School District [Com. Personal]	5.2	25.0570	30.2570
Whittemore-Prescott School District [Ind. Personal]	5.2	13.0570	18.2570
	5.2	15.0570	18.2570

Twining Village Properties Only							
Totals for Taxable Status by School District	Total						
Standish-Sterling School District [Non-PRE]	18.7782	40.0735	58.8517				
Standish-Sterling School District [PRE]	18.7782	22.0735	40.8517				
Standish-Sterling School District [Com. Personal]	18.7782	28.0735	46.8517				
Standish-Sterling School District [Ind. Personal]	18.7782	16.0735	34.8517				

Moffatt Township (008)

			Amount of	2021 Taxable	Estimate of	Total Tax	Total Est.
Taxing Entity	Name	Purpose of Tax	Tax Mills	Valuation	Tax Dollars	Mills	Tax Dollars
		Operating	5.2000	\$55,380,557	\$287,979	10.9000	\$603,648
		Ambulance	0.7500		\$41,535		
		Road Patrol	1.2500		\$69,226		
County	Arenac	E-911	1.3500		\$74,764		
		Senior	0.7500		\$41,535		
		Road Repair	1.0000		\$55 <i>,</i> 381		
		Transportation	0.6000		\$33,228		
			1.0000		455.004	5 0000	4070.000
		Operating	1.0000	\$55,380,557	\$55,381	5.0000	\$276,903
		Roads 1	1.0000		\$55,381		
		Roads 2	1.0000		\$55,381		
Township	Moffatt	Fire	2.0000		\$110,761		
[0.0000	\$0
Township						0.0000	Şυ
Special	Moffatt						
Assessments							
		Total Non-PRE	21.0000	\$29,571,483	\$621,001		\$700,251
School		Total PRE	3.0000	\$25,505,274	\$76,516		
	Standish-Sterling	Total Com Personal	9.0000	\$303,800	\$2,734		
District		Total Ind Personal	3.0000	\$0	\$0		
	Т	OTAL COMBINED	-	\$55,380,557			
Interm. School	Bay Arenac	Operating	0.1887	\$55,380,557	\$10,450	4.9153	\$272,212
		Extra Voted	4.7266		\$261,762		
State Education	Michigan	State Education Tax	6.0000	\$55,380,557			\$332,283
Library	losco-Arenac	Operating & Ex Voted	0.4912	\$55,380,557			\$27,203
Totals for Tayah	le Status by School D	District	Summer	Winter		Total	
	g School District [No		5.2000	43.1065		48.3065	
	g School District [PRI	-	5.2	25.1065		30.3065	
	g School District [Cor	-	5.2	31.1065		36.3065	
	g School District [Ind	-	5.2	19.1065		24.3065	
	5 Serioor District [ind		5.2	13.1003		2 7.0000	

Sims Township (009)

			Amount of	2021 Taxable	Estimate of	Total Tax	Total Est.
Taxing Entity	Name	Purpose of Tax	Tax Mills	Valuation	Tax Dollars	Mills	Tax Dollars
		Operating	5.2000	\$92,275,373	\$479,832	10.9000	\$1,005,802
		Ambulance	0.7500		\$69,207		
		Road Patrol	1.2500		\$115,344		
County	Arenac	E-911	1.3500		\$124,572		
		Senior	0.7500		\$69,207		
		Road Repair	1.0000		\$92,275		
		Transportation	0.6000		\$55,365		
		Operating	0.9940	\$92,275,373	\$91,722	3.9940	\$368,548
		Mosq & Gypsy Moth	1.0000		\$92,275		
		Police	1.0000		\$92,275		
Township	Sims	Roads	1.0000		\$92,275		
Township						0.0000	\$0
Special	Sims						
Assessments	51113						
Assessments							
		Total Non-PRE	20.0000	\$56,039,445	\$1,120,789		\$1,195,232
School		Total PRE	2.0000	\$35,907,328	\$71,815		
	Au Gres-Sims	Total Com Personal	8.0000	\$328,600	\$2,629		
District		Total Ind Personal	2.0000	\$0	\$0		
		TOTAL COMBINED		\$92,275,373			
Interm. School	Bay Arenac	Operating	0.1887	\$92,275,373	\$17,412	4.9153	\$453,561
		Extra Voted	4.7266	1-, -,	\$436,149		1 /
State Education	Michigan	State Education Tax	6.0000	\$92,275,373			\$553,652
			0.0000	<i>\\\\\\\\\\\\\\\\\\\\\\\\\\\\\\\\\\\\\</i>			<i>‡200,001</i>
Library	losco-Arenac	Operating & Ex Voted	0.4912	\$92,275,373			\$45,326
Authority	Au Gres-Sims Fire	Operating & Ex Voted	0.9908	\$92,275,373			\$91,426
Authonity	Au dies-sinis rite		0.5500	<i>\$52,213,513</i>			<i>Ş</i> J1,420
	ble Status by Schoo		Summer	Winter		Total	
	chool District [Non-		25.2000	21.1005		46.3005	
	chool District [PRE]		7.2	21.1005		28.3005	
	chool District [Com	-	13.2	21.1005		34.3005	
Au Gres-Sims S	chool District [Ind.	Personal]	7.2	15.1005		22.3005	
E							

Standish Township (010)

			Amount of	2021 Taxable	Estimate of	Total Tax	Total Est.
Taxing Entity	Name	Purpose of Tax	Tax Mills	Valuation	Tax Dollars	Mills	Tax Dollars
		Operating	5.2000	\$53,076,118	\$275,996	10.9000	\$578,530
		Ambulance	0.7500		\$39 <i>,</i> 807		
		Road Patrol	1.2500		\$66 <i>,</i> 345		
County	Arenac	E-911	1.3500		\$71 <i>,</i> 653		
		Senior	0.7500		\$39,807		
		Road Repair	1.0000		\$53 <i>,</i> 076		
		Transportation	0.6000		\$31,846		
		0	0.0004	¢52.076.440	¢52.075	1 0000	6405.054
		Operating	0.9981	\$53,076,118	\$52,975	1.9962	\$105,951
		Roads	0.9981		\$52,975		
Township	Standish						
[Fire DA 22 (real ask)	2 0000	Ć 45. 040. 240	¢01 C21	2 0000	ć01 (21
Township		Fire PA 33 (real only)	2.0000	\$45,810,318	\$91,621	2.0000	\$91,621
Special	Standish						
Assessments							
		Total Non-PRE	21.0000	\$20,638,327	\$433,405		\$534,909
		Total PRE	3.0000	\$31,739,291	\$95,218		Ş JJ 4 ,909
School	Standish-Sterling	Total Com Personal	9.0000	\$698,500	\$6,287		
District	Standish-Sterning	Total Ind Personal	3.0000	\$098,500 \$0	\$0,287 \$0		
		TOTAL COMBINED	5.0000	\$53,076,118	ŞU		
		TOTAL COMBINED		\$33,070,118			
Interm. School	Bay Arenac	Operating	0.1887	\$53,076,118	\$10,015	4.9153	\$260,885
	-	Extra Voted	4.7266	. , ,	\$250,870		
State Education	Michigan	State Education Tax	6.0000	\$53,076,118			\$318,457
Library	losco-Arenac	Operating & Ex Voted	0.4912	\$53,076,118			\$26,071
	le Status by School		Summer	Winter		Total	
	g School District [N	-	5.2000	40.1027		45.3027	
	g School District [PI		5.2	22.1027		27.3027	
	g School District [Co	-	5.2	28.1027		33.3027	
Standish-Sterlin	g School District [In	d. Personal]	5.2	16.1027		21.3027	

Turner Townshi	ip (011)						d Valorem Taxes
			Amount of	2021 Taxable	Estimate of	Total Tax	Total Est. Tax
Taxing Entity	Name	Purpose of Tax	Tax Mills	Valuation	Tax Dollars	Mills	Dollars
		Operating	5.2000 0.7500	\$25,840,622	\$134,371	10.9000	\$281,663
		Ambulance Road Patrol	1.2500		\$19,380 \$32,301		
County	Aronac	E-911	1.2500		\$34,885		
County	Arenac	E-911 Senior	0.7500		\$34,885 \$19,380		
		Road Repair	1.0000		\$19,580 \$25,841		
		Transportation	0.6000		\$25,841 \$15,504		
		Transportation	0.0000		Ş13,30 4		
		Operating	0.9989	\$25,840,622	\$25,812	2.9978	\$77,465
		Fire	1.0000		\$25,841		
		Roads	0.9989		\$25,812		
Township	Turner						
L						0.0000	
Township						0.0000	\$0
Special	Turner						
Assessments							
		Operating	12.7509	\$2,132,971	\$27,197	12.7509	\$27,197
		Operating	12.7505	<i>72,132,91</i> 1	Ş27,197	12.7509	\$27,197
Village	Turner						
[4			444 444
		Operating	13.5782	\$2,769,084	\$28,962	13.5782	\$28,962
Village	Twining						
		Total Non-PRE	20.0000	\$10,615,580	\$212,312		\$243,317
		Total PRE	2.0000	\$15,101,179	\$30,202		ŞZ43,317
School	Au Gres-Sims	Total Com Personal	2.0000 8.0000	\$100,400	\$30,202 \$803		
District	Au Gres-Sinis	Total Ind Personal	2.0000	\$100,400 \$0	\$805 \$0		
		TOTAL COMBINED	2.0000	\$25,817,159	Ş0		
		TOTAL COMBINED		\$25,617,159			
		Total Non-PRE	21.2500	\$2,700	\$57		\$125
		Total PRE	3.2500	\$20,763	\$67		Ϋ́́Ϋ́́Ϋ́́
School	Whittemore-	Total Com Personal	9.2500	\$20,705 \$0	\$07 \$0		
District	Prescott	Total Ind Personal	3.2500	\$0 \$0	\$0 \$0		
		TOTAL COMBINED	5.2500	\$23,463	ΨŪ		
L				<i>420,100</i>			
Interm. School	Bay Arenac	Operating	0.1887	\$25,817,159	\$4,872	4.9153	\$126,899
	-	Extra Voted	4.7266	- •	\$122,027		-
Interm. School	losco	Operating	0.2119	\$23,463	\$5	1.6488	\$39
		Extra Voted	1.4369	•	\$34		-
				1			
State Educatio	Michigan	State Education Tax	6.0000	\$25,840,622			\$155,044
Library	losco-Arenac	Operating & Ex Voted	0.4912	\$25,840,622			\$12,693

Turner Township (011)

Totals for Taxable Status by School District	Summer	Winter	Total
Au Gres-Sims School District [Non-PRE]	25.2000	20.1043	45.3043
Au Gres-Sims School District [PRE]	7.2	20.1043	27.3043
Au Gres-Sims School District [Com. Personal]	13.2	20.1043	33.3043
Au Gres-Sims School District [Ind. Personal]	7.2	14.1043	21.3043
Whittemore-Prescott School District [Non-PRE]	5.2000	38.0878	43.2878
Whittemore-Prescott School District [PRE]	5.2	20.0878	25.2878
Whittemore-Prescott School District [Com. Personal]	5.2	26.0878	31.2878
Whittemore-Prescott School District [Ind. Personal]	5.2	14.0878	19.2878

Turner Village Properties Only								
Totals for Taxable Status by School District	Summer	Winter	Total					
Au Gres-Sims School District [Non-PRE]	37.9509	20.1043	58.0552					
Au Gres-Sims School District [PRE]	19.9509	20.1043	40.0552					
Au Gres-Sims School District [Com. Personal]	25.9509	20.1043	46.0552					
Au Gres-Sims School District [Ind. Personal]	19.9509	14.1043	34.0552					

Twining Village Properties Only								
Total	Winter	tals for Taxable Status by School District						
58.8825	20.1043	Gres-Sims School District [Non-PRE]						
40.8825	20.1043	Gres-Sims School District [PRE]						
46.8825	20.1043	Gres-Sims School District [Com. Personal]						
34.8825	14.1043	Gres-Sims School District [Ind. Personal]						
;	14.1043	Gres-Sims School District [Ind. Personal]						

Whitney Township (012)

			Amount of	2021 Taxable	Estimate of	Total Tax	Total Est.
Taxing Entity	Name	Purpose of Tax	Tax Mills	Valuation	Tax Dollars	Mills	Tax Dollars
		Operating	5.2000	\$80,030,986	\$416,161	10.9000	\$872,338
		Ambulance	0.7500		\$60,023		
		Road Patrol	1.2500		\$100,039		
County	Arenac	E-911	1.3500		\$108,042		
		Senior	0.7500		\$60,023		
		Road Repair	1.0000		\$80,031		
		Transportation	0.6000		\$48,019		
		Operating	0.9759	\$80,030,986	\$78,102	2.2138	\$177,173
		Mosquito	0.7500	1 , ,	\$60,023		. , -
		Roads	0.4879		\$39,047		
Township	Whitney				<i>\</i>		
Taurakin						0.0000	\$0
Township							• •
Special	Whitney						
Assessments							
[T	20.0000	624 024 044			
		Total Non-PRE	20.0000	\$21,834,314	\$436,686		\$473,040
School		Total PRE	2.0000	\$17,742,718	\$35,485		
District	Au Gres-Sims	Total Com Personal	8.0000	\$108,500	\$868		
		Total Ind Personal	2.0000	\$0	\$0		
		TOTAL COMBINED		\$39,685,532			
		Total Non-PRE	19.5991	\$23,459,066	\$459,777		\$487,047
Sahaal		Total PRE	1.5991	\$16,841,788	\$26,932		
School	Tawas Area	Total Com Personal	7.5991	\$44,600	\$339		
District		Total Ind Personal	1.5991	\$0	\$0		
		TOTAL COMBINED		\$40,345,454	•		
Later Cales 1	D	0	0.4007	620 CDF 522	67.400	4.0452	6405 0CC
Interm. School	Bay Arenac	Operating	0.1887	\$39,685,532	\$7,489	4.9153	\$195,066
		Extra Voted	4.7266		\$187,578		
Interm. School	losco	Operating	0.2119	\$40,345,454	\$8,549	1.6488	\$66,522
		Extra Voted	1.4369		\$57,972		
State Education	Michigan	State Education Tax	6.0000	\$80,030,986			\$480,186
Library	losco-Arenac	Operating & Ex Voted	0.4912	\$39,685,532			\$19,494

Whitney Township (012)			2021 Ad Valorem Ta
Totals for Taxable Status by School District	Summer	Winter	Total
Au Gres-Sims School District [Non-PRE]	25.2000	19.3203	44.5203
Au Gres-Sims School District [PRE]	7.2	19.3203	26.5203
Au Gres-Sims School District [Com. Personal]	13.2	19.3203	32.5203
Au Gres-Sims School District [Ind. Personal]	7.2	13.3203	20.5203
Tawas School District [Non-PRE]	24.7991	16.0538	40.8529
Tawas School District [PRE]	6.7991	16.0538	22.8529
Tawas School District [Com. Personal]	12.7991	16.0538	28.8529
Tawas School District [Ind. Personal]	6.7991	10.0538	16.8529

Au Gres City (020)

Au Gres-Sims School District [Ind. Personal]

2021 Ad Valorem Taxes

			Amount of	2021 Taxable	Estimate of	Total Tax	Total Est.
Taxing Entity	Name	Purpose of Tax	Tax Mills	Valuation	Tax Dollars	Mills	Tax Dollars
Tuxing Energy	Nume	Operating	5.2000	\$28,147,446	\$146,367	10.9000	\$306,807
		Ambulance	0.7500	<i>\(_\)</i>	\$21,111	20.0000	<i>+,</i>
		Road Patrol	1.2500		\$35,184		
County	Arenac	E-911	1.3500		\$37,999		
		Senior	0.7500		\$21,111		
		Road Repair	1.0000		\$28,147		
		Transportation	0.6000		\$16,888		
		•			. ,		
		Operating	12.4445	\$28,147,446	\$350,281	16.7558	\$471,633
		Police	3.0613		\$86,168		
		Mosquito	1.2500		\$35,184		
City	Au Gres				+)		
,							
						0.0000	\$0
City Special Assessments	Au Gres					0.0000	ŞU
		Total Non-PRE	20.0000	\$16,168,912	\$323,378		\$348,236
School		Total PRE	2.0000	\$11,800,834	\$23,602		
	Au Gres-Sims	Total Com Personal	8.0000	\$150,100	\$1,201		
District		Total Ind Personal	2.0000	\$27,600	\$55		
		TOTAL COMBINED		\$28,147,446			
							4.00.000
Interm. School	Bay Arenac	Operating	0.1887	\$28,147,446	\$5,311	4.9153	\$138,353
		Extra Voted	4.7266		\$133,042		
State Education	Michigan	State Education Tax	6.0000	\$28,119,846			\$168,719
	wiichigan		0.0000	\$28,119,840			\$108,719
Library	losco-Arenac	Operating & Ex Voted	0.4912	\$28,147,446			\$13,826
Listary	103CO-AI CIIac		0.7312	γ20,147,440			913,020
Authority	Au Gres-Sims Fire	Operating & Ex Voted	0.9908	\$28,147,446			\$27,888
Totals for Taxab	le Status by Schoo	District	Summer	Winter		Total	
	hool District [Non-		41.9558	17.1065		59.0623	
	hool District [PRE]		23.9558	17.1065		41.0623	
	hool District [Com.	Personal]	29.9558	17.1065		47.0623	
	hool District [Ind.]	-	22 0550	11 1065		25 0622	

23.9558

11.1065

35.0623

Omer City (030)

			Amount of	2021 Taxable	Estimate of	Total Tax	Total Est.
Taxing Entity	Name	Purpose of Tax	Tax Mills	Valuation	Tax Dollars	Mills	Tax Dollars
		Operating	5.2000	\$6,272,403	\$32,616	10.9000	\$68,369
		Ambulance	0.7500		\$4,704		
		Road Patrol	1.2500		\$7,841		
County	Arenac	E-911	1.3500		\$8,468		
		Senior	0.7500		\$4,704		
		Road Repair	1.0000		\$6,272		
		Transportation	0.6000		\$3,763		
		Operating	12.5674	\$6,272,403	\$78,828	16.3620	\$102,629
		Streets	1.7946	\$6,272,403	\$11,256		<i>,,.</i>
		Water Syst Debt	2.0000	<i>40,272,</i> 403	\$12,545		
City	Omer	Water Syst Debt	2.0000		Ş12,545		
City Special						0.0000	\$0
Assessments	Omer						
[Total Non-PRE	21.0000	\$3,389,193	\$71,173		\$80,499
		Total PRE	3.0000	\$2,770,510	\$8,312		<i>ç</i> 00,155
School	Standish-Sterling	Total Com Personal	9.0000	\$112,700	\$1,014		
District	Standish-Sterning	Total Ind Personal	3.0000	\$112,700	\$1,014 \$0		
	то		5.0000		Ş0		
	10	TAL COMBINED		\$6,272,403			
Interm. School	Bay Arenac	Operating	0.1887	\$6,272,403	\$1,184	4.9153	\$30,831
		Extra Voted	4.7266		\$29,647		
State Education	Michigan	State Education Tax	6.0000	\$6,272,403			\$37,634
Library	losco-Arenac	Operating & Ex Voted	0.4912	\$6,272,403			\$3,081
			_				
	le Status by School Di		Summer	Winter		Total	
	g School District [Non	-	5.2000	54.4685		59.6685	
	g School District [PRE]		5.2	36.4685		41.6685	
	g School District [Com	-	5.2	42.4685		47.6685	
Standish-Sterlin	g School District [Ind.	Personal]	5.2	30.4685		35.6685	
£							

Standish City (040)

			Amount of	2021 Taxable	Estimate of	Total Tax	Total Est.
Taxing Entity	Name	Purpose of Tax	Tax Mills	Valuation	Tax Dollars	Mills	Tax Dollars
		Operating	5.2000	\$39,454,552	\$205,164	10.9000	\$430 <i>,</i> 055
		Ambulance	0.7500		\$29,591		
		Road Patrol	1.2500		\$49 <i>,</i> 318		
County	Arenac	E-911	1.3500		\$53 <i>,</i> 264	ars Mills .64 10.9000 .91	
		Senior	0.7500		\$29,591		
		Road Repair	1.0000		\$39,455		
		Transportation	0.6000		\$23,673		
		Operating	16.7242	\$39,454,552	\$659,846	17.9742	\$709,164
		Sewer Debt	1.2500	\$39,454,552	\$49,318	-	, .
City	Standish						
						0.0000	\$0
City Special Assessments	Standish						
r		Total Non-PRE	21.0000	\$25,611,796	\$537,848		\$591,582
		Total PRE	3.0000	\$11,285,656	\$33,857		ŞJ91,382
School	Standish-Sterling	Total Com Personal	9.0000				
District	Stanuish-Sterning			\$2,034,300	\$18,309		
		Total Ind Personal	3.0000	\$522,800	\$1,568		
	TO	TAL COMBINED		\$39,454,552			
Interm. School	Bay Arenac	Operating	0.1887	\$39,454,552	\$7,445	4.9153	\$193,931
		Extra Voted	4.7266		\$186,486		
State Education	Michigan	State Education Tax	6.0000	\$38,931,752			\$233,591
Library	losco-Arenac	Operating & Ex Voted	0.4912	\$39,454,552			\$19,380
·							,
	le Status by School Di		Summer	Winter			
	g School District [Non	-	23.1742	38.1065			
	g School District [PRE]		23.1742	20.1065			
	g School District [Com		23.1742	26.1065		49.2807	
Standish-Sterlin	g School District [Ind.	Personal]	23.1742	14.1065		37.2807	
L							

Compilation of Overall Estimated Tax Revenue

	Overall	Taxable	Estimated
Local Governmental Units	Millage Rate	Value	Tax Dollars
Adams Township	1.0000	\$18,619,432	\$18,619
Arenac Township	2.9991	\$28,685,983	\$86,032
Au Gres Township	5.3522	\$47,897,909	\$256,359
Clayton Township	1.9855	\$31,620,943	\$62,783
Deep River Township	4.9750	\$55,831,521	\$277,762
Lincoln Township	2.0000	\$28,586,114	\$57,172
Mason Township	1.9670	\$22,423,916	\$44,108
Moffatt Township	5.0000	\$55,380,557	\$276,903
Sims Township	3.9940	\$92,275,373	\$368 <i>,</i> 548
Standish Township	1.9962	\$53,076,118	\$105,951
Turner Township	2.9978	\$25,840,622	\$77,465
Whitney Township	2.2138	\$80,030,986	\$177,173
Au Gres City	16.7558	\$28,147,446	\$471,633
Omer City	16.3620	\$6,272,403	\$102,629
Standish City	17.9742	\$39,454,552	\$709,164
Sterling Village	12.1416	\$8,123,120	\$98,628
Turner Village	12.7509	\$2,132,971	\$27,197
Twining Village	13.5782	\$3,914,028	\$44,508

	Overall	Taxable	Estimated
Authorities	Millage Rate	Value	Tax Dollars
Au Gres-Sims Fire	0.9908	\$168,315,354	\$166,767
losco Arenac Library	1.6488	\$614,108,873	\$1,012,543

		Overall	Taxable	Estimated
Arenac County		Millage Rate	Value	Tax Dollars
Operating		5.2000	\$614,108,873	\$3,193,366
Ambulance		0.7500	\$614,108,873	\$460,582
Road Patrol		1.2500	\$614,108,873	\$767,636
E-911		1.3500	\$614,108,873	\$829,047
Senior		0.7500	\$614,108,873	\$460,582
Road Repair		1.0000	\$614,108,873	\$614,109
Transportation		0.6000	\$614,108,873	\$368,465
	Total	10.9000	\$614,108,873	\$6,325,321

Intermediate School	Overall	Taxable	Estimated
Districts	Millage Rate	Value	Tax Dollars
Bay Arenac ISD	4.9153	\$563,326,923	\$2,768,921
losco ISD	1.6488	\$50,781,950	\$83,729

Compilation of Overall Estimated Tax Revenue

	Taxable	Operating	Operating	Extra Voted	Extra Voted	Debt	Debt	Total Est.
School District	Value	Millage	Tax Dollars	Millage	Tax Dollars	Millage	Tax Dollars	Tax Dollars
Au Gres-Sims School District [Non-PRE]	\$129,120,221	18	\$2,324,164	0	\$0	2	\$258,240	\$2,582,404
Au Gres-Sims School District [PRE]	\$105,410,346	0	\$0	0	\$0	2	\$210,821	\$210,821
Au Gres-Sims School District [Com. Personal]	\$1,698,200	6	\$10,189	0	\$0	2	\$3 <i>,</i> 396	\$13,586
Au Gres-Sims School District [Ind. Personal]	\$28,100	0	\$0	0	\$0	2	\$56	\$56
Totals	\$236,256,867		\$2,334,353		\$0		\$472,514	\$2,806,867
Standish-Sterling School District [Non-PRE]	\$135,339,970	18	\$2,436,119	0	\$0	3	\$406,020	\$2,842,139
Standish-Sterling School District [PRE]	\$186,076,088	0	\$0	0	\$0	3	\$558,228	\$558,228
Standish-Sterling School District [Com. Personal]	\$4,959,300	6	\$29,756	0	\$0	3	\$14,878	\$44,634
Standish-Sterling School District [Ind. Personal]	\$729,700	0	\$0	0	\$0	3	\$2,189	\$2,189
Totals	\$327,105,058		\$2,465,875		\$0		\$981,315	\$3,447,190
Tawas School District [Non-PRE]	\$23,459,066	18	\$422,263	0.4991	\$11,708	1.1	\$25,805	\$459,777
Tawas School District [PRE]	\$16,841,788	0	\$0	0.4991	\$8,406	1.1	\$18,526	\$26,932
Tawas School District [Com. Personal]	\$44,600	6	\$268	0.4991	\$22	1.1	\$49	\$339
Tawas School District [Ind. Personal]	\$0	0	\$0	0.4991	\$0	1.1	\$0	\$0
Totals	\$40,345,454		\$422,531		\$20,136		\$44,380	\$487,047
Whittemore-Prescott School District [Non-PRE]	\$3,718,932	18	\$66,941	0	\$0	3.25	\$12,087	\$79,027
Whittemore-Prescott School District [PRE]	\$6,717,564	0	\$0	0	\$0	3.25	\$21,832	\$21,832
Whittemore-Prescott School District [Com. Personal]	\$0	6	\$0	0	\$0	3.25	\$0	\$0
Whittemore-Prescott School District [Ind. Personal]	\$0	0	\$0	0	\$0	3.25	\$0	\$0
Totals	\$10,436,496		\$66,941		\$0		\$33,919	\$100,859